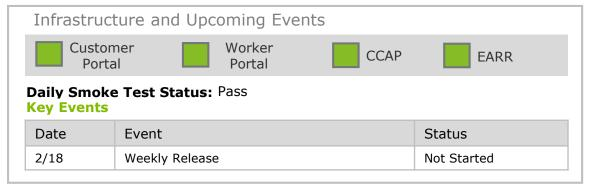
Production Daily Health Report Monday February 13th, 2017 (10:00 AM EDT)



— Notices (Q	С	
-------------	---	---	--

Pending	0	1097	0
Pending	0	375	0

Executed	Failed	Passed	Held / Not Scheduled*	
78	0	78	241	
Batch Name	Status	Impact		
Benefit Issuance	Passed			
Mass Update	Passed			
Self Service Portal	Passed			
Reports	Passed			
Support Functions	Passed			
Notices	Passed			
EDM	Passed			

Critical Trading Partner	Transfer Status	QC Status	Impact
MMIS	Passed	Passed	
IS (EBT)	Passed	Passed	
Child Support	Passed	Passed	
SSA	N/A	N/A	
ank of America	N/A	N/A	
antander	N/A	N/A	
Velligent	N/A	N/A	
Carriers & NFP	Passed	Passed	
CYF	Passed	Passed	

*This includes jobs that are monthly that have not hit their execution date as well as jobs that have known issues.

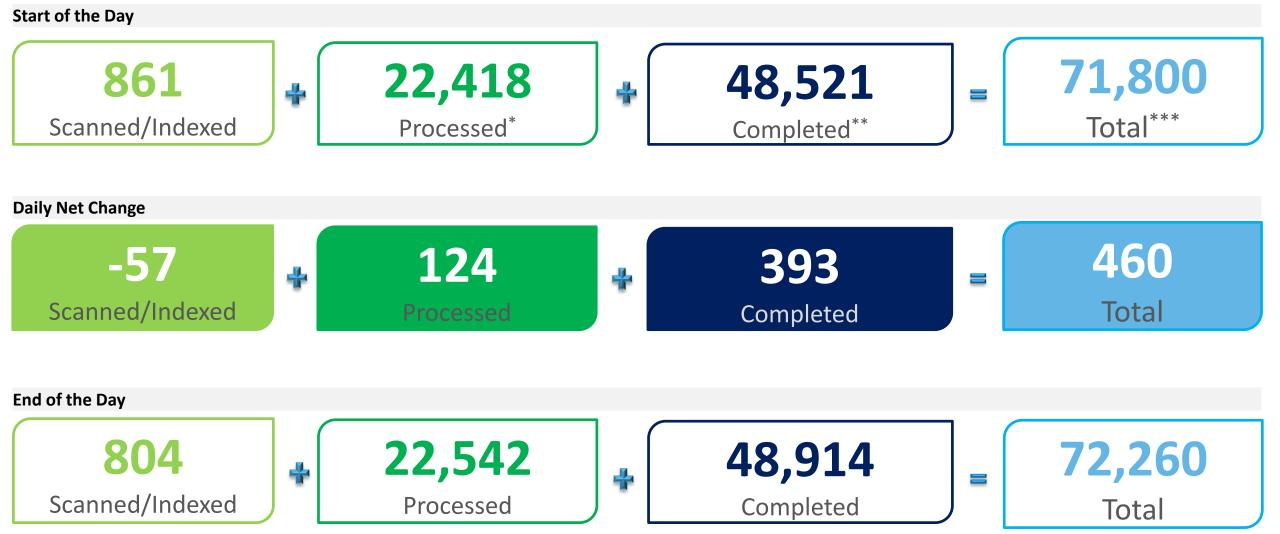
RIBridges Top Issues Impacting Cases

Monday February 13th, 2017 (10:00 AM EDT)

		Current Week		Previous Week	
		0	P1 Incidents	0	
		0	P2 incidents	1	
		822	P3 incidents	969	
P1 ar	nd P2 Issue	58 Summary	P4 incidents	56	
#	Priority	Issue		Root cause	Resolution
1	P2	Address discrepancies between MMIS and Bridges (RIB-13482)	There are a number of address housed in Brid MMIS. These discrepar legacy data in Bridges updated in MMIS. The address reconciliation i	Resolved as of 2/10/17	

System Application Statistics

Below provides the applications that have been submitted into the system from September 12th to February 12th

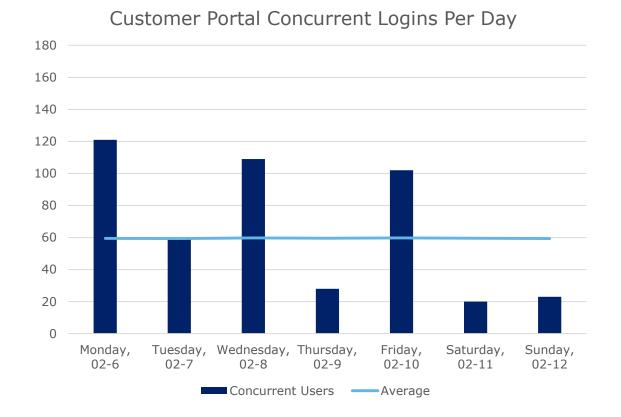


* Processed applications have gone through the application registration process, but eligibility has not been run.

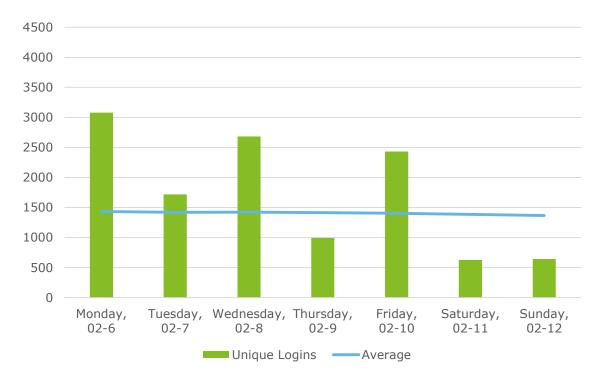
** Completed applications have been processed and have had eligibility run.

*** Total is the total number of applications present in the system

RIBridges Technical Metrics – Customer Portal Monday February 13th, 2017 (10:00 AM EDT)

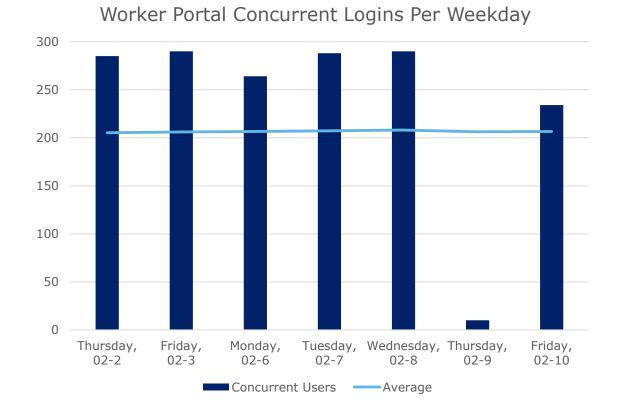


Customer Portal Unique Logins Per Day

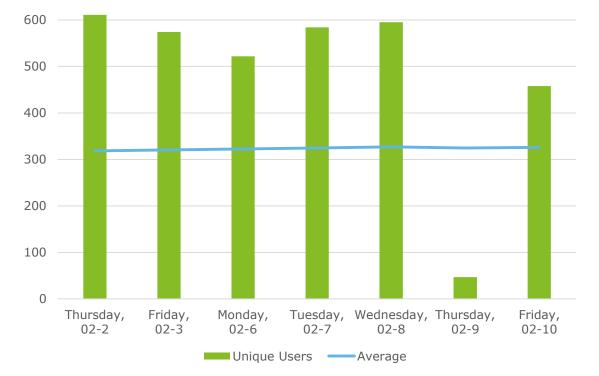


*Concurrent is over five minutes

RIBridges Technical Metrics – Worker Portal Monday February 13th, 2017 (10:00 AM EDT)



Worker Portal Unique Logins Per Weekday

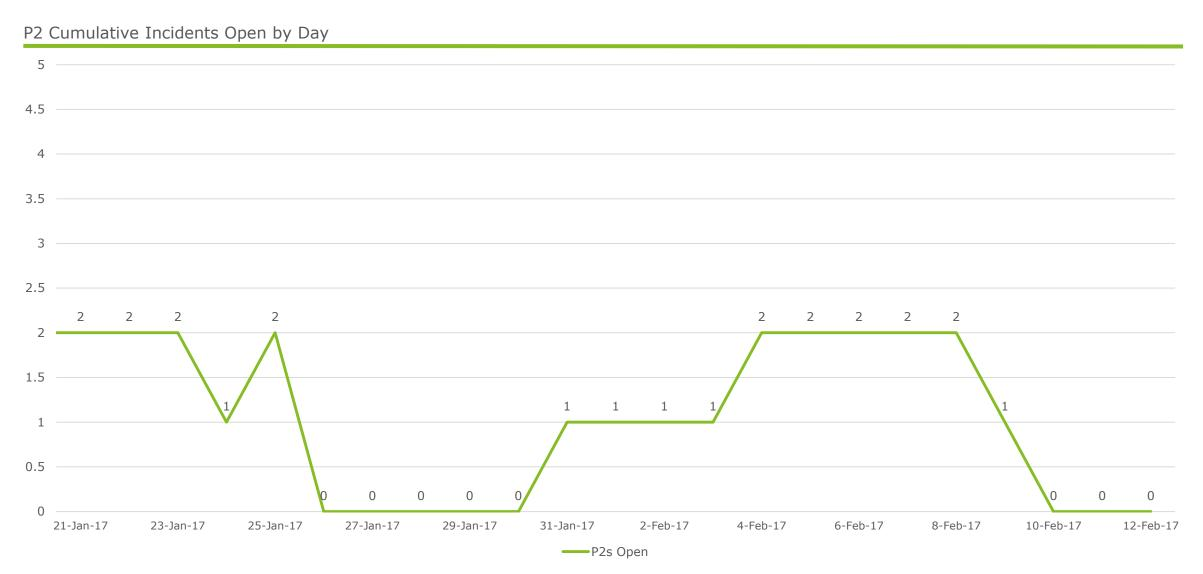


* Concurrent is over five minutes

** Exact number of concurrent logins with no exclusions

* Excludes Deloitte and contractor logins prior to 11/30. ** Deloitte and contractor logins included 11/30 and on

RIBridges Technical Metrics – P2 Incident Report Monday February 13th, 2017 (10:00 AM EDT)



RIBridges Technical Metrics – Agency Priority 3 Incidents (P3 Blockers) Monday February 13th, 2017 (10:00 AM EDT)

Total Priority 3 Blocker* Incidents Open by Day

